




HALF-CELL N-Type TOPCon MONOFACIAL MODULE

TYPE: STPXXXS - C54/Nshb

POWER OUTPUT

MAX EFFICIENCY

415-435W 22.3%



Features



High module conversion efficiency

Module efficiency up to 22.3% achieved through advanced cell technology and manufacturing process



Lower operating temperature

Lower operating temperature and temperature coefficient increases the power output



Suntech current sorting process

Up to 2% power loss caused by current mismatch could be diminished by current sorting technique to maximize system power output



Extended wind and snow load tests

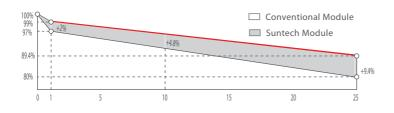
Module certified to withstand extreme wind (2400 Pascal) and snow loads (5400 Pascal) *



Excellent weak light performance

More power output in weak light condition, such as cloudy, morning and sunset

Industry-leading Warranty *



- ◆ First year power degradation: 1%
- ◆ 25 years of linear warranty
- ◆ Annual degradation: 0.40%
- ◆ 25 years of product warranty

Certifications and Standards

IEC 61730 IEC 61215 SA 8000 Social Responsibility Standards ISO 9001 Quality Management System ISO 14001 Environment Management System ISO 45001 Occupational Health and Safety





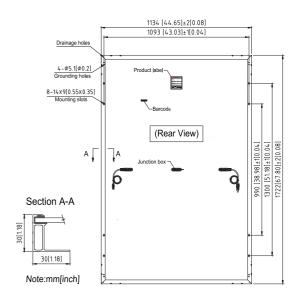
^{*} Please refer to Suntech Standard Module Installation Manual for details ** Please refer to Suntech Limited Warranty for details.



Ultra V Pro STPXXXS - C54/Nshb 415-435W

Mechanical Characteristics

Solar Cell	N-type Monocrystalline silicon 182 mm		
No. of Cells	108 (6 × 18)		
Dimensions	1722 × 1134 × 30 mm (67.8 × 44.6 × 1.2 inches)		
Weight	21.0 kgs (46.3 lbs.)		
Front Glass	3.2 mm (0.126 inches) fully tempered glass		
Output Cables	4.0 mm², (-) 1400 mm (+) 1400 mm in length or customized length		
Junction Box	IP68 rated (3 bypass diodes)		
Operating Module Temperature	-40 °C to +85 °C		
Maximum System Voltage	1500 V DC (IEC)		
Connectors	Genuine MC4 EVO2, Suntech STP-XC4-4		
Fire Class Rating	C in accordance with UL 790		
Maximum Series Fuse Rating	25 A		
Power Tolerance	0/+5 W		



Electrical Characteristics

Module Type	STP 435 S-	C54/Nshb	STP 430 S-	C54/Nshb	STP 425 S-	-C54/Nshb	STP 420 S-	C54/Nshb	STP 415 S-	C54/Nshb
Testing Condition	STC	NMOT	STC	NMOT	STC	NMOT	STC	NMOT	STC	NMOT
Maximum Power (Pmax/W)	435	332.5	430	328.7	425	325.0	420	321.1	415	317.3
Optimum Operating Voltage (Vmp/V)	32.51	30.3	32.33	30.2	32.15	30.0	31.96	29.9	31.78	29.7
Optimum Operating Current (Imp/A)	13.38	10.96	13.30	10.89	13.22	10.82	13.14	10.75	13.06	10.68
Open Circuit Voltage (Voc/V)	38.85	36.9	38.72	36.8	38.59	36.6	38.46	36.5	38.33	36.4
Short Circuit Current (Isc/A)	14.33	11.55	14.25	11.49	14.17	11.42	14.09	11.36	14.01	11.30
Module Efficiency (%)	22	2.3	22	2.0	2	1.8	2	1.5	2	1.3

STC: Irradiance 1000 W/m², module temperature 25 °C, AM=1.5; NMOT: Irradiance 800 W/m², ambient temperature 20 °C, AM=1.5, wind speed 1 m/s; Tolerances of Pmax 、Voc and Isc are within +/- 3%.

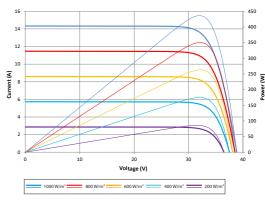
Temperature Characteristics

Nominal Module Operating Temperature (NMOT)	42 ± 2 °C
Temperature Coefficient of Pmax	-0.30%/°C
Temperature Coefficient of Voc	-0.25%/°C
Temperature Coefficient of Isc	0.046%/°C

Packing Configuration

Container	40 ′ HC
Pieces per pallet	36
Pallets per container	26
Pieces per container	936
Packaging box dimensions	1755×1120×1255 mm
Packaging box weight	794 kg

Graphs Current-Voltage & Power-Voltage Curve (435)



Information on how to install and operate this product is available in the installation instruction. All vales indicated in this data sheet are subject to change without prior announcement. The specifications are valently all specifications are in accordance with standard RS 10380. Color differences of the modules relative to the floruse as well as discoloration, the modules which do not impair their propore functioning are possible and do not constitute a deviation from the specification.